

MIC O Newsletter April 2024 Statistics provided as of March 31, 2024

Monthly Dividend

Please contact our Exempt Market Dealer to further invest in NHMIF(1) Inc. \*\*



## **Contact Information**

Integrated-Equities Inc. Arjun Saraf, CPA, CA, EMD, C.C.O., C.E.O. arjun@newhavenmortgage.com 416-636-0000 Ext. 225

## **Fund Information**

MANAGER: New Haven Mortgage Corporation VEHICLE: Mortgage Investment Corporation MINIMUM INVESTMENT: \$10,000.00 Accredited/Eligible Investor\*\* DISTRIBUTION: 15th of each month\*\*\* ELIGIBLE: RRIF, RRSP, LIRA, DRSP, TFSA, Cash MANAGEMENT FEE: 1.5% (Management Fee waived for month) AUDITORS: KPMG LLP REDEMPTION: 120 days written notice. MAX LTV: 55%



MICO Newsletter April 2024

Statistics provided as of March 31, 2024

Investment Criteria	YEAR	<b>YIELD*</b>
<ul> <li>Preservation of Capital</li> </ul>	2024	6.50%
<ul> <li>Detailed Underwriting policies</li> </ul>	2023	6.50%
Aligned Management Interest (co-investors)	2022	6.23%
<ul> <li>Rigid due-diligence and operational standards</li> <li>Monthly Dividend distributions</li> </ul>	2021	5.96%
Investor Transparency	2020	5.58%



This investment portfolio summary for New Haven Mortgage Income Fund (1) Inc. is for information purposes only and does not constitute an offer to sell of a solicitation to buy securities. Past results are not indicative of future performance. The information contained herein is not to be distributed, reproduced or commented to a third party without the express written consent of New Haven Mortgage Corporation or Integrated-Equities Inc. Investors should refer to the Offering Memorandum dated March 31, 2022 for a summary of the risk factors related to this investment in preferred shares.

\*Yield is annualized, compounded and net to shareholders (DRIP)

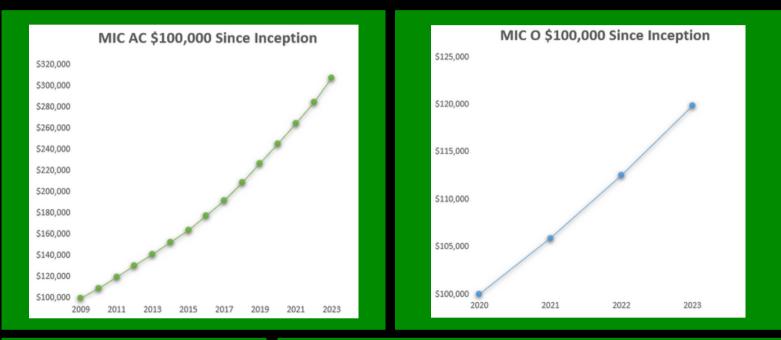
\*\*Subject to limitations per our Offering Memorandum and securities legislation

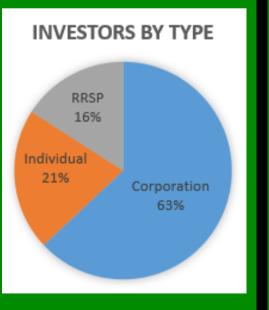
\*\*\*Distributions are on 15th of the month unless the 15th is a holiday or weekend. If so, the following business day

## NEWHAVEN MORTGAGE INCOME FUND (1) INC.

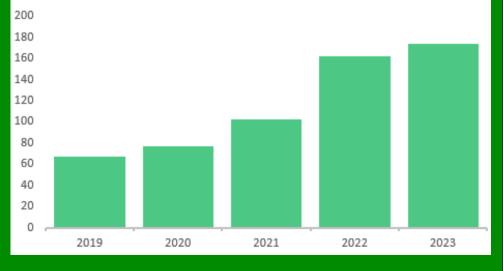
## Fund Reports April 2024

Statistics provided as of March 31, 2024





Assets Under Management (\$M)





# Fund Reports

Statistics provided as of March 31, 2024

#### **TERM TO MATURITY**

3 months and under	8
4 to 6 months	7
7 to 9 months	11
10 to 12 months	1

### **ARREARS & POS STATISTICS**

Mortgages in Arrears	0
Principal in Arrears	0
Total Portfolio	\$5,000,000
Percent of Portfolio in Arrears	0%



